

# **Key Indicators: Week of March 4, 2024**

**Job Openings & Labor Turnover Survey (JOLTS)** 

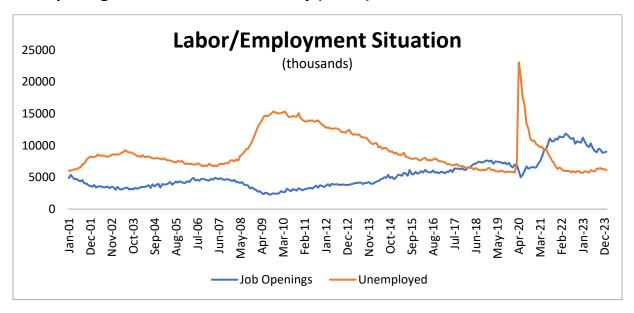


Figure 1- Source: US Bureau of Labor Statistics

- Job openings little changed from the previous month.
- Plentiful jobs (vs unemployed) likely mean reduced likelihood of recession.

## ISM Non-Manufacturing (Services) Index

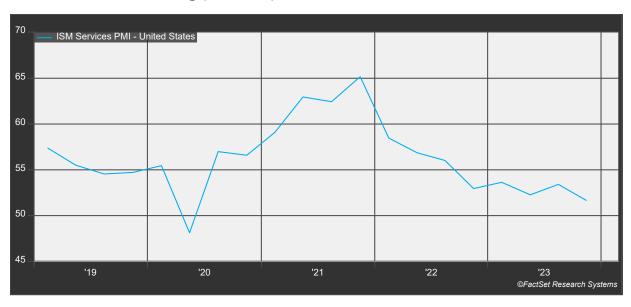


Figure 2- Source: FactSet

(Readings of 50 and above indicate an expanding economy. Readings below 50 indicate contraction.)

Still expanding

#### **Unit Labor Costs**

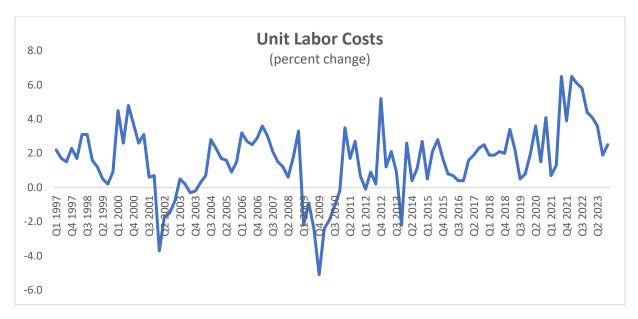


Figure 3- Source: US Bureau of Labor Statistics

• Labor costs still inflating.

### **Labor Productivity**



Figure 4 - Source: US Bureau of Labor Statistics

Rising productivity helps offset rising labor costs.

### **Non-Farm Payrolls**

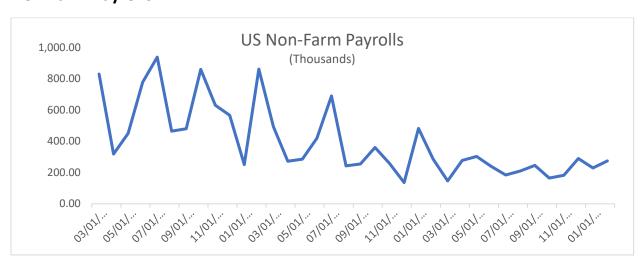


Figure 5- Source: US Bureau of Labor Statistics

- Jobs showing strength with 270,000 jobs being added vs 200,000 expected.
- Strength in healthcare, government, food service, social assistance, transportation and warehousing.

#### **Unemployment Rate**

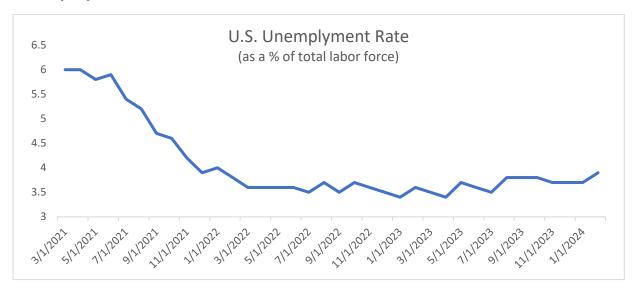


Figure 6- Source: US Bureau of Labor Statistics

- Unemployment rate rose to 3.9% from 3.7%
- Seems to be some data confusion as jobs were added with little change to labor force, yet unemployed persons rose by 334,000.

Disclosure: Investment advice offered through Stratos Investment Management, a registered investment advisor. The information contained in this market commentary reflects the opinions of Stratos Investment Management. These opinions do not reflect the views of others and are subject to change without notice. Content in this material is intended for general information purposes only and should not be construed as specific investment advice or recommendations for any individual. Please contact your advisor with any questions or for specific recommendations regarding your own circumstances. Investing involves risks including possible loss of principal